QSEG 1.3 X 2.5FT - FULL CUSTOM PRINT

QSEG MODULAR SEG DISPLAY
PRODUCT CODE: QSEG40x75-FCP-G
















PRODUCT DESCRIPTION

Use Qseg for social distancing solutions for work environments as office partitions and cubicles. Help keep safe physical distance between employees and customers with today's health and safety regulations. By strategically placing our lightweight and portable walls. Padded travel bags are included to keep your frames and graphics protected during transport and storage. With many wall sizes and connector accessories. Effortlessly creating numerous configurations that meet your needs.

DISPLAY DIMENSIONS	15.75"W x 29.5"H x 10.25"D
GRAPHIC SIZE	15.75"W x 29.5"H

GRAPHIC MATERIAL

Dye Sub Stretch Fabric

GRAPHIC FINISHING

Silicone beading sewn onto edge of graphic

DISPLAY CONSTRUCTION

Aluminum extrusion frame with plastic components

SHIPPING WEIGHTS & DIMENSIONS

11 3 3	9 lbs (frame only) 11 lbs (frame & graphic)
Shipping Dimensions	32.25"W x 3.5"H x 10.25"D

GRAPHIC TURN AROUND TIME

2 business days after proof approval (up to 6 sets)

PFC AVAILABILITY



TRAVEL BAG CLOSED



TRAVEL BAG OPEN



SILICONE EDGE **GRAPHIC INSTALLATION**



SINGLE FOOT CONNECTION



CONNECTION




TOOL FREE CORNER LOCKS


QSEG 1.3 X 2.5FT - CLEAR TPU MATERIAL

QSEG MODULAR SEG DISPLAY PRODUCT CODE: QSEG40x75-CW-G














PRODUCT DESCRIPTION

Use Qseg for social distancing solutions for work environments as office partitions and cubicles. Help keep safe physical distance between employees and customers with today's health and safety regulations. By strategically placing our lightweight and portable walls. Padded travel bags are included to keep your frames and graphics protected during transport and storage. With many wall sizes and connector accessories. Effortlessly creating numerous configurations that meet your needs.

DISPLAY DIMENSIONS	15.75"W x 29.5"H x 10.25"D
GRAPHIC SIZE	15.75"W x 29.5"H

GRAPHIC MATERIAL

Clear TPU Material

GRAPHIC FINISHING

Silicone beading sewn onto edge of graphic

DISPLAY CONSTRUCTION

Aluminum extrusion frame with plastic components

SHIPPING WEIGHTS & DIMENSIONS

	9 lbs (frame only) 11 lbs (frame & graphic)
Shipping Dimensions	32.25"W x 3.5"H x 10.25"D

GRAPHIC TURN AROUND TIME

2 business days after proof approval (up to 6 sets)

AVAILABILITY

PFC







TRAVEL BAG OPEN



SILICONE EDGE **GRAPHIC INSTALLATION**



SINGLE FOOT

CONNECTION



CONNECTION





TOOL FREE CORNER LOCKS

QSEG 1.3 X 2.5FT - BLANK UNPRINTED


QSEG MODULAR SEG DISPLAY











PRODUCT DESCRIPTION

Use Qseg for social distancing solutions for work environments as office partitions and cubicles. Help keep safe physical distance between employees and customers with today's health and safety regulations. By strategically placing our lightweight and portable walls. Padded travel bags are included to keep your frames and graphics protected during transport and storage. With many wall sizes and connector accessories. Effortlessly creating numerous configurations that meet your needs.

DISPLAY DIMENSIONS	15.75"W x 29.5"H x 10.25"D
GRAPHIC SIZE	15.75"W x 29.5"H

GRAPHIC MATERIAL

Unprinted Stretch Fabric

GRAPHIC FINISHING

Silicone beading sewn onto edge of graphic

DISPLAY CONSTRUCTION

Aluminum extrusion frame with plastic components

SHIPPING WEIGHTS & DIMENSIONS

11 3 3	9 lbs (frame only) 11 lbs (frame & graphic)
Shipping Dimensions	32.25"W x 3.5"H x 10.25"[

GRAPHIC TURN AROUND TIME

2 business days after proof approval (up to 6 sets)

PFC AVAILABILITY



TRAVEL BAG CLOSED



TRAVEL BAG OPEN



SILICONE EDGE **GRAPHIC INSTALLATION**



SINGLE FOOT CONNECTION





TOOL FREE CORNER LOCKS

QSEG 1.3 X 2.5FT - PRINTED ANTIMICROBIAL

QSEG MODULAR SEG DISPLAY
PRODUCT CODE: QSEG40x75-PAMF-G









PRODUCT DESCRIPTION

Use Qseg for social distancing solutions for work environments as office partitions and cubicles. Help keep safe physical distance between employees and customers with today's health and safety regulations. By strategically placing our lightweight and portable walls. Padded travel bags are included to keep your frames and graphics protected during transport and storage. With many wall sizes and connector accessories. Effortlessly creating numerous configurations that meet your needs.

DISPLAY DIMENSIONS	15.75"W x 29.5"H x 10.25"D
GRAPHIC SIZE	15.75"W x 29.5"H

GRAPHIC MATERIAL

Printed Antimicrobial Fabric

GRAPHIC FINISHING

Silicone beading sewn onto edge of graphic

DISPLAY CONSTRUCTION

Aluminum extrusion frame with plastic components

SHIPPING WEIGHTS & DIMENSIONS

11 3 3	9 lbs (frame only) 11 lbs (frame & graphic)
Shipping Dimensions	32.25"W x 3.5"H x 10.25"D

GRAPHIC TURN AROUND TIME

2 business days after proof approval (up to 6 sets)

PFC AVAILABILITY



TRAVEL BAG CLOSED



TRAVEL BAG OPEN



SILICONE EDGE **GRAPHIC INSTALLATION**



CONNECTION



PROFILE CONNECTION








TOOL FREE CORNER LOCKS

QSEG 1.3 X 2.5FT - UNPRINTED ANTIMICROBIAL FABRIC

QSEG MODULAR SEG DISPLAY

PRODUCT CODE: QSEG40x75-UPAMF-G





PRODUCT DESCRIPTION

Use Qseg for social distancing solutions for work environments as office partitions and cubicles. Help keep safe physical distance between employees and customers with today's health and safety regulations. By strategically placing our lightweight and portable walls. Padded travel bags are included to keep your frames and graphics protected during transport and storage. With many wall sizes and connector accessories. Effortlessly creating numerous configurations that meet your needs.

DISPLAY DIMENSIONS	15.75"W x 29.5"H x 10.25"D
GRAPHIC SIZE	15.75"W x 29.5"H

GRAPHIC MATERIAL

Unprinted Antimicrobial Fabric

GRAPHIC FINISHING

Silicone beading sewn onto edge of graphic

DISPLAY CONSTRUCTION

Aluminum extrusion frame with plastic components

SHIPPING WEIGHTS & DIMENSIONS

	9 lbs (frame only) 11 lbs (frame & graphic)
Shipping Dimensions	32.25"W x 3.5"H x 10.25"D

GRAPHIC TURN AROUND TIME

2 business days after proof approval (up to 6 sets)

AVAILABILITY

PFC



TRAVEL BAG CLOSED



TRAVEL BAG OPEN



SILICONE EDGE **GRAPHIC INSTALLATION**



SINGLE FOOT CONNECTION





TOOL FREE CORNER LOCKS

PARTS LIST



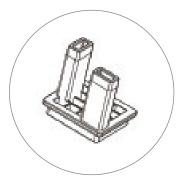




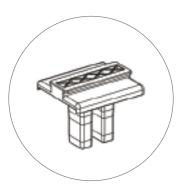




AVAILABLE ACCESSORIES



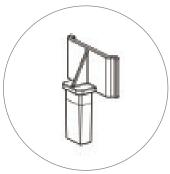
QSEG-LCON Qseg L connector (pair)



QSEG-SCON QSEG Straight Connector



QSEG-BC QSEG Bridge Connector



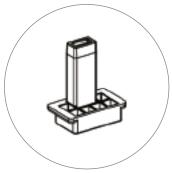
QSEG-LHCON QSEG Low-High Connector



QSEG-TCON QSEG T Connector



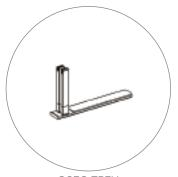
QSEG-CC QSEG Cross Connector



QSEG-FP QSEG Foot Pad



QSEG-TPF
QSEG Twin Pole Foot (Full)



QSEG-TPFH
QSEG Twin Pole Foot (Half)



QSEG-FF QSEG Foot (Full)

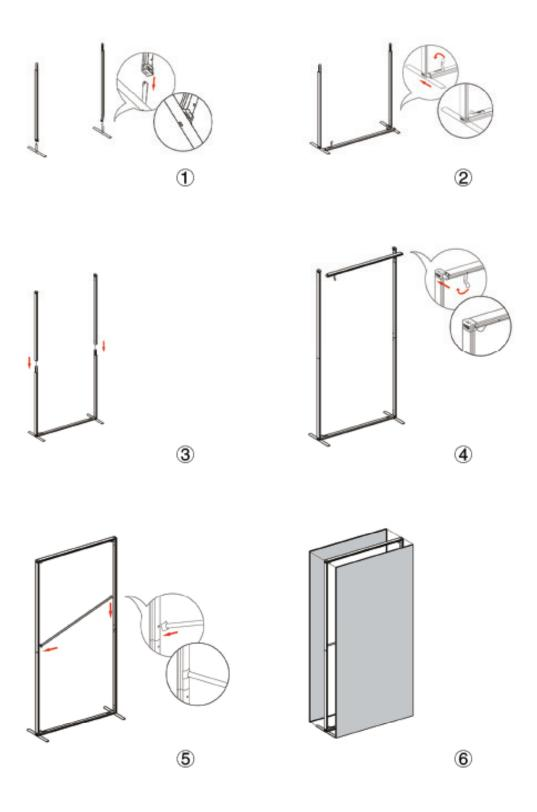


QSEG-FH QSEG Foot (Half)



LA CAJA La Caja Hardcase

SET UP INSTRUCTIONS



TEMPLATE

