QSEG 4.9 X 4.9FT - FULL GRAPHIC PRINT

PRODUCT CODE: QSEG150x150-FCP-G






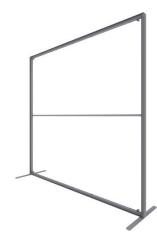












PRODUCT DESCRIPTION

Use Qseg for social distancing solutions for work environments as office partitions and cubicles. Help keep safe physical distance between employees and customers with today's health and safety regulations. By strategically placing our lightweight and portable walls. Padded travel bags are included to keep your frames and graphics protected during transport and storage. With many wall sizes and connector accessories. Effortlessly creating numerous configurations that meet your needs. Connector options are either 2 way (90°) or 4 way (180°) Other graphic options are full custom printed dye sublimated graphics or TPU plastic for hygienic sneeze guards and partitions.

DISPLAY DIMENSIONS 59"W x 59"H x 10.25"D

GRAPHIC SIZE 61.5"W x 61.5"H

GRAPHIC MATERIAL

Dye Sub Stretch Fabric

GRAPHIC FINISHING

Silicone beading sewn onto edge of graphic

DISPLAY CONSTRUCTION

Aluminum extrusion frame with plastic components

SHIPPING WEIGHTS & DIMENSIONS

Shipping Weight | 14 lbs (frame only) 16 lbs (frame & graphic)

Shipping Dimensions 60.25"W x 7"H x 3.5"D

GRAPHIC TURN AROUND TIME

2 business days after proof approval (up to 6 sets)



TRAVEL BAG CLOSED



TRAVEL BAG OPEN



GRAPHIC INSTALLATION



SINGLE FOOT CONNECTION







TOOL FREE CORNER LOCKS

QSEG 4.9 X 4.9FT - UNPRINTED BLANK FABRIC

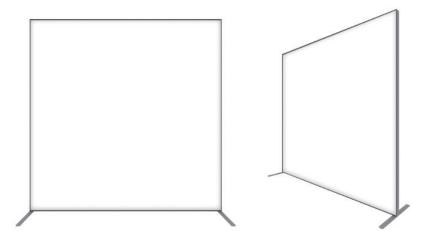
PRODUCT CODE: QSEG150x150-U-G

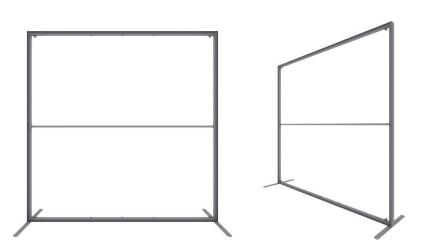












PRODUCT DESCRIPTION

Use Qseg for social distancing solutions for work environments as office partitions and cubicles. Help keep safe physical distance between employees and customers with today's health and safety regulations. By strategically placing our lightweight and portable walls. Padded travel bags are included to keep your frames and graphics protected during transport and storage. With many wall sizes and connector accessories. Effortlessly creating numerous configurations that meet your needs. Connector options are either 2 way (90°) or 4 way (180°) Other graphic options are full custom printed dye sublimated graphics or TPU plastic for hygienic sneeze guards and partitions.

DISPLAY DIMENSIONS 59"W x 59"H x 10.25"D

GRAPHIC SIZE 61.5"W x 61.5"H

GRAPHIC MATERIAL

Unprinted Stretch Fabric

GRAPHIC FINISHING

Silicone beading sewn onto edge of graphic

DISPLAY CONSTRUCTION

Aluminum extrusion frame with plastic components

SHIPPING WEIGHTS & DIMENSIONS

Shipping Weight | 14 lbs (frame only) 16 lbs (frame & graphic)

Shipping Dimensions 60.25"W x 7"H x 3.5"D

GRAPHIC TURN AROUND TIME

2 business days after proof approval (up to 6 sets)





TRAVEL BAG CLOSED



TRAVEL BAG OPEN



SILICONE EDGE **GRAPHIC INSTALLATION**



SINGLE FOOT CONNECTION



VERTICAL PROFILE CONNECTION







TOOL FREE CORNER LOCKS

QSEG 4.9 X 4.9FT - CLEAR TPU MATERIAL

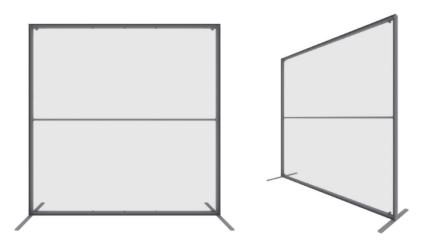
PRODUCT CODE: QSEG150x150-CW-G

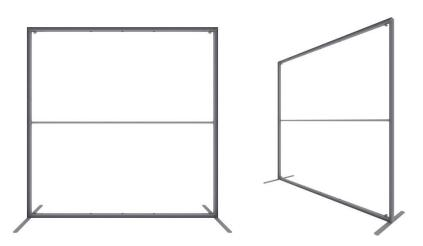












PRODUCT DESCRIPTION

Use Qseg for social distancing solutions for work environments as office partitions and cubicles. Help keep safe physical distance between employees and customers with today's health and safety regulations. By strategically placing our lightweight and portable walls. Padded travel bags are included to keep your frames and graphics protected during transport and storage. With many wall sizes and connector accessories. Effortlessly creating numerous configurations that meet your needs. Connector options are either 2 way (90°) or 4 way (180°) Other graphic options are full custom printed dye sublimated graphics or TPU plastic for hygienic sneeze guards and partitions.

GRAPHIC SIZE 61.5"W x 61.5"H

GRAPHIC MATERIAL

Clear TPU Material

GRAPHIC FINISHING

Silicone beading sewn onto edge of graphic

DISPLAY CONSTRUCTION

Aluminum extrusion frame with plastic components

SHIPPING WEIGHTS & DIMENSIONS

Shipping Weight | 14 lbs (frame only) 16 lbs (frame & graphic)

Shipping Dimensions 60.25"W x 7"H x 3.5"D

GRAPHIC TURN AROUND TIME

2 business days after proof approval (up to 6 sets)



TRAVEL BAG CLOSED



TRAVEL BAG OPEN



SILICONE EDGE **GRAPHIC INSTALLATION**



SINGLE FOOT CONNECTION



PROFILE CONNECTION

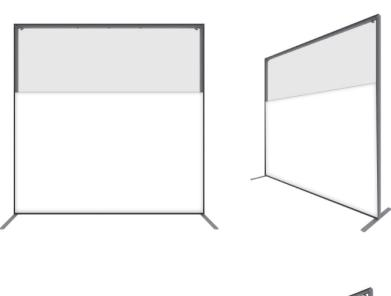






TOOL FREE CORNER LOCKS





PRODUCT DESCRIPTION

Use Qseg for social distancing solutions for work environments as office partitions and cubicles. Help keep safe physical distance between employees and customers with today's health and safety regulations. By strategically placing our lightweight and portable walls. Padded travel bags are included to keep your frames and graphics protected during transport and storage. With many wall sizes and connector accessories. Effortlessly creating numerous configurations that meet your needs. Connector options are either 2 way (90°) or 4 way (180°) Other graphic options are full custom printed dye sublimated graphics or TPU plastic for hygienic sneeze guards and partitions.

DISPLAY DIMENSIONS 59"W x 59"H x 10.25"D

GRAPHIC SIZE 61.5"W x 61.5"H

GRAPHIC MATERIAL

Unprinted Stretch Fabric + Clear TPU Material

GRAPHIC FINISHING

Silicone beading sewn onto edge of graphic

DISPLAY CONSTRUCTION

Aluminum extrusion frame with plastic components

SHIPPING WEIGHTS & DIMENSIONS

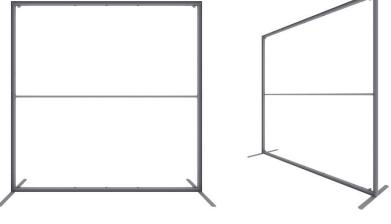
Shipping Weight | 14 lbs (frame only) 16 lbs (frame & graphic)

Shipping Dimensions 60.25"W x 7"H x 3.5"D

GRAPHIC TURN AROUND TIME

2 business days after proof approval (up to 6 sets)









TRAVEL BAG OPEN



SILICONE EDGE **GRAPHIC INSTALLATION**



SINGLE FOOT CONNECTION



VERTICAL PROFILE CONNECTION








TOOL FREE CORNER LOCKS





PRODUCT DESCRIPTION

Use Qseg for social distancing solutions for work environments as office partitions and cubicles. Help keep safe physical distance between employees and customers with today's health and safety regulations. By strategically placing our lightweight and portable walls. Padded travel bags are included to keep your frames and graphics protected during transport and storage. With many wall sizes and connector accessories. Effortlessly creating numerous configurations that meet your needs. Connector options are either 2 way (90°) or 4 way (180°) Other graphic options are full custom printed dye sublimated graphics or TPU plastic for hygienic sneeze guards and partitions.

DISPLAY DIMENSIONS 59"W x 59"H x 10.25"D

GRAPHIC SIZE 61.5"W x 61.5"H

GRAPHIC MATERIAL

Dye Sub Stretch Fabric + TPU Clear Material

GRAPHIC FINISHING

Silicone beading sewn onto edge of graphic

DISPLAY CONSTRUCTION

Aluminum extrusion frame with plastic components

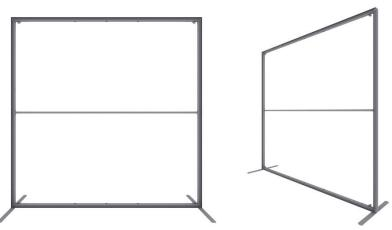
SHIPPING WEIGHTS & DIMENSIONS

Shipping Weight | 14 lbs (frame only) 16 lbs (frame & graphic)

Shipping Dimensions 60.25"W x 7"H x 3.5"D

GRAPHIC TURN AROUND TIME

2 business days after proof approval (up to 6 sets)





TRAVEL BAG CLOSED



TRAVEL BAG OPEN



SILICONE EDGE **GRAPHIC INSTALLATION**



SINGLE FOOT CONNECTION



VERTICAL PROFILE CONNECTION







TOOL FREE CORNER LOCKS

PARTS LIST

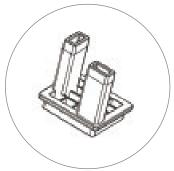




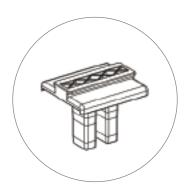




AVAILABLE ACCESSORIES



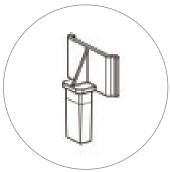
QSEG-LCON Qseg L connector (pair)



QSEG-SCON QSEG Straight Connector



QSEG-BC QSEG Bridge Connector



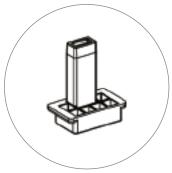
QSEG-LHCON QSEG Low-High Connector



QSEG-TCON QSEG T Connector



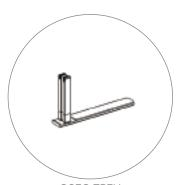
QSEG-CC QSEG Cross Connector



QSEG-FP QSEG Foot Pad



QSEG-TPF
QSEG Twin Pole Foot (Full)



QSEG-TPFH
QSEG Twin Pole Foot (Half)



QSEG-FF QSEG Foot (Full)

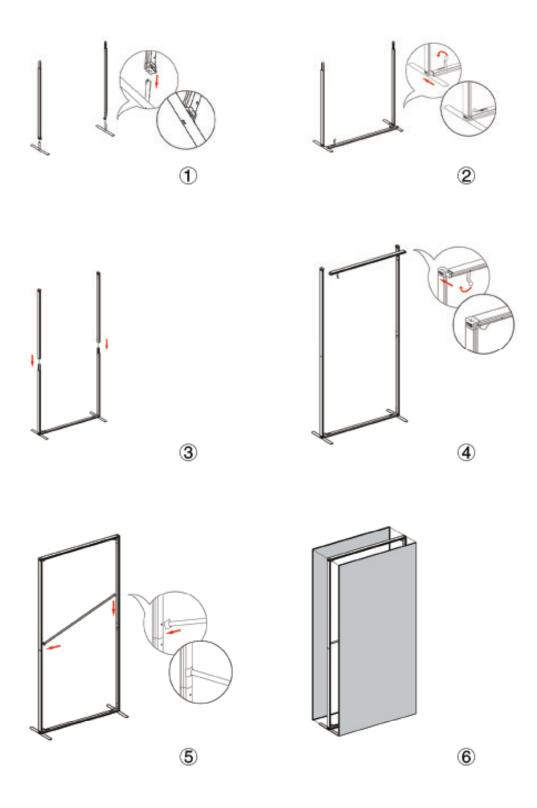


QSEG-FH QSEG Foot (Half)



LACAJA La Caja Hardcase

SET UP INSTRUCTIONS



TEMPLATE

